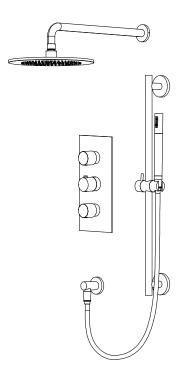


100.7200 | Two Output Shower W/ Rain Head, Hand Held, & Slide Bar



COMPONENTS

HS1012SA
HSB.10R
100.4401T
TVH.4401
HS1004H
100.5502
SP.150EM
106.601001A
16" Shower Arm
Shower Head
Shower Valve
Hand Held
105.5502
Wall Elbow
SP.150EM
Slide Bar

SHOWER VALVE:

- Thermostatic shower valve w/ stops
- Bottom handle controls handheld.
- Top handle controls shower head
- Middle handle controls temperature
- Shared port operation

SHOWER HEAD:

- · Solid brass construction
- 1.8 GPM flow rate

HAND HELD W/ SLIDE BAR & ELBOW:

- Solid Brass construction
- Hand held flow rate = 1.8 GPM
- 1/2" female NPT elbow connection
- With back flow prevention check valve

STANDARDS:

• ASME A112.18.1 / CSA B125.1

See individual component specification sheets on following pages for further details.

Legislation Compliance





HS1012SA | Round Shower Arm - 400mm - 16"



SPECIFICATIONS:

- Solid Brass Shower Arm
- With Sliding Flange

FAST SHIP FINISHES:

• Chrome - HS1012SACP / Brushed Nickel - HS1012SABN

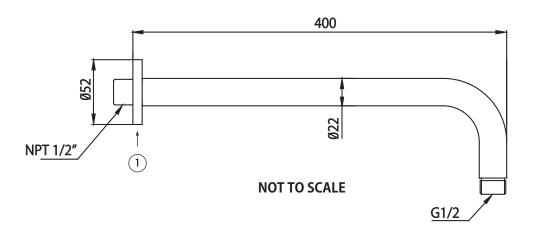
Legislation Compliance



ZeroDrip Technology



Technical Diagram

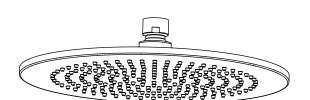


Part Number Guide:

1 Flange - HS1002SA-1253CP - Chrome HS1002SA-1253BN - Brushed Nickel



HSB.10R | 10" Brass Shower Head



SPECIFICATIONS:

- Solid Brass Shower Head
- Scrub rubber nozzles to easily clean water sediment
- 1.8 GPM Flow Rate
- 212 Nozzles

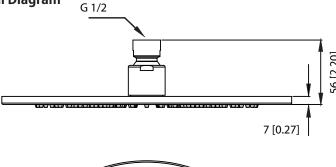
Legislation Compliance



ZeroDrip Technology



Technical Diagram




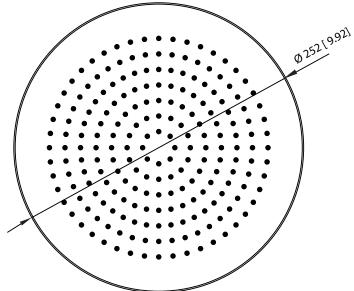
MATCHING SHOWER ARMS:

1) HS1012SA (16" Wall Mount Shower Arm)



2) 100.6CSA (6" Ceiling Mount Shower Arm)

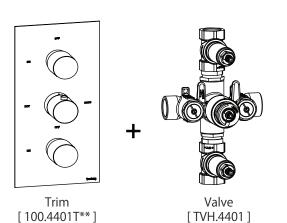






100.4401 | 3/4" Thermostatic Valve With 2 Independent Volume Controls





SPECIFICATIONS:

- Turn middle knob to control temperature.
- Turn top knob to control water flow from top output.
- Turn bottom to control water flow from bottom output.
- Thermostatic Valve Flow Rate 13.0 GPM @ 60 PSI
- Both outputs can be activated at once.
- Extension Available TVH.4401E**

Belgian Mirror Finish



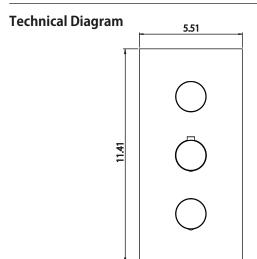
Legislation Compliance

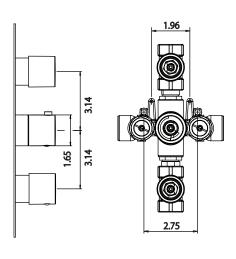


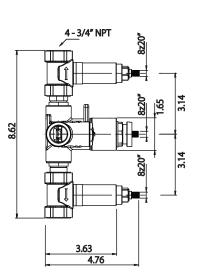
ZeroDrip Technology



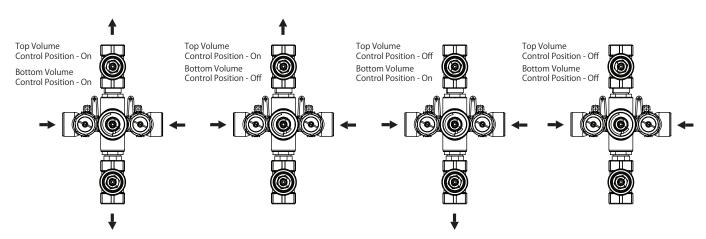
See Spec Sheet For TVH.4401 For Detailed Information On Valve.







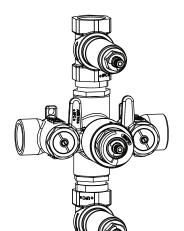
Water Diversion Diagram





TVH.4401 | 3/4" Thermostatic Valve With 2 Independent Volume Controls Page 1 of 2





SPECIFICATIONS:

- Turn middle knob to control temperature.
- Turn top knob to control water flow from top output.
- Turn bottom to control water flow from bottom output.
- Thermostatic Valve Flow Rate 13.0 GPM @ 60 PSI

STANDARDS:

• ASME A112.18.1 / CSA B125.1

WARRANTY:

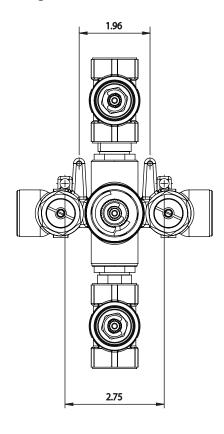
• Limited lifetime warranty to the original consumer purchaser against finish and workmanship

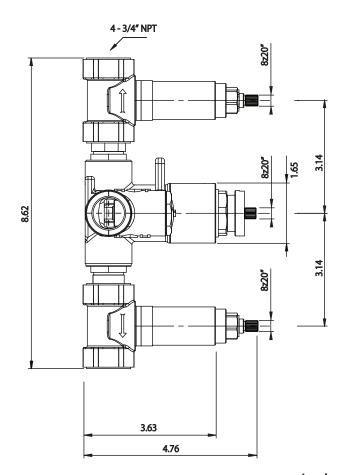
Legislation Compliance



ZeroDrip Technology









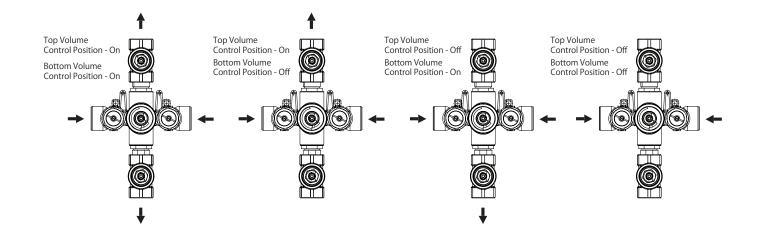


Universal Fixtures ™

TVH.4401 | 3/4" Thermostatic Valve With 2 Independent Volume Controls Page 2 of 2




Water Flow Diagram





HS1004H | Solid Brass Hand Shower



SPECIFICATIONS:

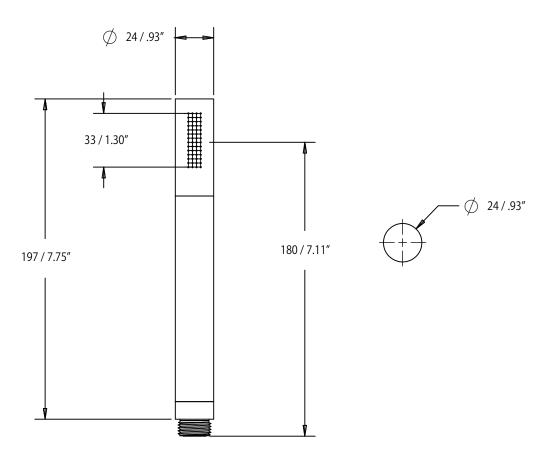
- Solid Brass Construction
- 1.8 GPM Flow Rate
- With back flow prevention check valve

Legislation Compliance



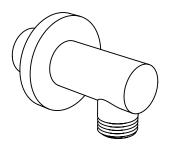
ZeroDrip Technology







100.5502 | Wall Elbow



SPECIFICATIONS:

- Solid Brass construction
- 1/2" female connection with adjustment
- Includes check valve with back-flow prevention

FAST SHIP FINISHES:

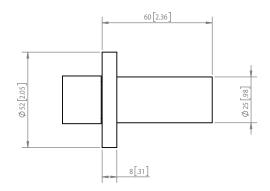
• Chrome - 100.5505CP / Brushed Nickel - 100.5505BN

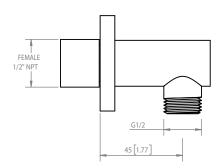
Legislation Compliance

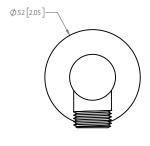


ZeroDrip Technology





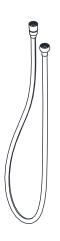








SP.150EM | Easy Maneuver Hose



SPECIFICATIONS:

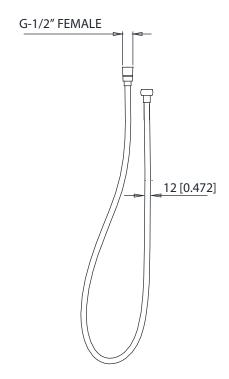
- Stainless steel construction
- G-1/2" connection
- 1.5m length

Legislation Compliance



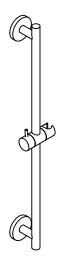
ZeroDrip Technology







100.601001A | Slide Bar



SPECIFICATIONS:

• Easy front of wall installation

FAST SHIP FINISHES:

• Chrome - 100.601003ACP / Brushed Nickel - 100.601003ABN

Legislation Compliance



ZeroDrip Technology



